

The deck plans are color-coded by category of stateroom, and the category letter precedes the stateroom number in each room. All staterooms are equipped with DVD player, flat-panel television, telephone and multichannel music.

Important Note: Not all staterooms within each category have the same furniture configuration and/or facilities. Appropriate symbols within the rooms on the deck plans describe differences from the stateroom descriptions below.

All information is subject to change.

STATEROOM SYMBOL LEGEND

- * Shower only
- Bathtub & shower
- 2 lower beds or converts to 1 queen-size
- O Triple (2 lower beds, 1 sofa bed)
- □ Quad (2 lower beds, 1 sofa bed, 1 upper)
- ▲ Partial sea view
- \bigstar 2 lower beds not convertible to a queen-size
- × Fully obstructed view
- + Connecting rooms
- \diamond These staterooms have portholes instead of windows
- & Suite SA7034 is wheelchair accessible with bathtub & shower. Suites B7088, B7087, B6228 & B6225 and staterooms DA6104, EE3396, EE3391, HH3431, HH3430, EE3429, E2702, L2700, J2555, J2554, G2500, FF1964, FF1955, G1807, G1806, G1805 & G1804 are wheelchair accessible, shower only.

Sky Deck Sports Deck Lido Deck Navigation Deck Verandah Deck Upper Promenade Deck Promenade Deck Lower Promenade Deck Main Deck **Dolphin Deck**

www.hollandamerica.com

OCEAN-VIEW STATEROOMS

D E EE F FF

Large: 2 lower beds convertible to 1 queen-size bed, bathtub & shower.

Approximately 140-319 sg. ft.

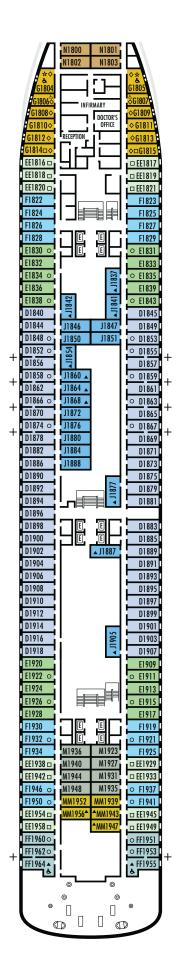
G

Large: 2 lower beds convertible to 1 queen-size bed, bathtub & shower. All G-category staterooms have portholes. Approximately 140-319 sq. ft.

INTERIOR STATEROOMS

J M MM N

Large: 2 lower beds convertible to 1 queen-size bed, 1 sofa bed, shower. Approximately 182-293 sq. ft.



DECK 1-DOLPHIN DECK

Staterooms 1800-1964



The deck plans are color-coded by category of stateroom, and the category letter precedes the stateroom number in each room. All staterooms are equipped with DVD player, flat-panel television, telephone and multichannel music.

Important Note: Not all staterooms within each category have the same furniture configuration and/or facilities. Appropriate symbols within the rooms on the deck plans describe differences from the stateroom descriptions below.

All information is subject to change.

STATEROOM SYMBOL LEGEND

- * Shower only
- Bathtub & shower
- 2 lower beds or converts to 1 queen-size
- O Triple (2 lower beds, 1 sofa bed)
- □ Quad (2 lower beds, 1 sofa bed, 1 upper)
- ▲ Partial sea view
- \bigstar 2 lower beds not convertible to a queen-size
- × Fully obstructed view
- + Connecting rooms
- \diamond These staterooms have portholes instead of windows
- & Suite SA7034 is wheelchair accessible with bathtub & shower. Suites B7088, B7087, B6228 & B6225 and staterooms DA6104, EE3396, EE3391, HH3431, HH3430, EE3429, E2702, L2700, J2555, J2554, G2500, FF1964, FF1955, G1807, G1806, G1805 & G1804 are wheelchair accessible, shower only.

Sky Deck Sports Deck Lido Deck Navigation Deck Verandah Deck Upper Promenade Deck Promenade Deck Lower Promenade Deck Main Deck **Dolphin Deck**

www.hollandamerica.com

OCEAN-VIEW STATEROOMS



Large: 2 lower beds convertible to 1 queen-size bed, bathtub & shower.

Approximately 140-319 sg. ft.

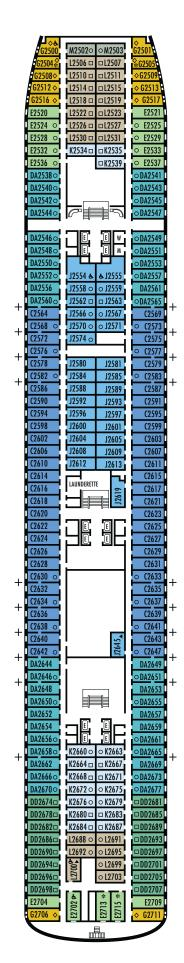
G

Large: 2 lower beds convertible to 1 queen-size bed, bathtub & shower. All G-category staterooms have portholes. Approximately 140-319 sq. ft.

INTERIOR STATEROOMS



Large: 2 lower beds convertible to 1 queen-size bed, shower. Approximately 182-293 sq. ft.



DECK 2-MAIN DECK

Staterooms 2500-2715



The deck plans are color-coded by category of stateroom, and the category letter precedes the stateroom number in each room. All staterooms are equipped with DVD player, flat-panel television, telephone and multichannel music.

Important Note: Not all staterooms within each category have the same furniture configuration and/or facilities. Appropriate symbols within the rooms on the deck plans describe differences from the stateroom descriptions below.

All information is subject to change.

STATEROOM SYMBOL LEGEND

- * Shower only
- Bathtub & shower
- 2 lower beds or converts to 1 queen-size
- O Triple (2 lower beds, 1 sofa bed)
- □ Quad (2 lower beds, 1 sofa bed, 1 upper)
- Δ Partial sea view
- \bigstar 2 lower beds not convertible to a queen-size
- X Fully obstructed view
- + Connecting rooms
- These staterooms have portholes instead of windows
- Suite SA7034 is wheelchair accessible with bathtub & shower. Suites B7088, B7087, B6228 & B6225 and staterooms DA6104, EE3396, EE3391, HH3431, HH3430, EE3429, E2702, L2700, J2555, J2554, G2500, FF1964, FF1955, G1807, G1806, G1805 & G1804 are wheelchair accessible, shower only.

DMS Large: 2 lower beds convertible to 1 queen-size

bed, bathtub & shower. Approximately 140–319 sq. ft.

OCEAN-VIEW STATEROOMS

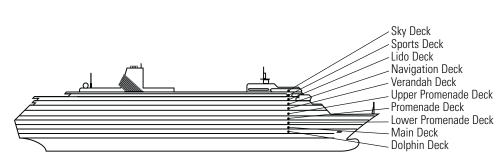
H HH

Large: 2 lower beds convertible to 1 queen-size bed, bathtub & shower. All H-category staterooms have partial sea views. All HH-category staterooms have fully obstructed views. Approximately 140–319 sq. ft.

INTERIOR STATEROOMS



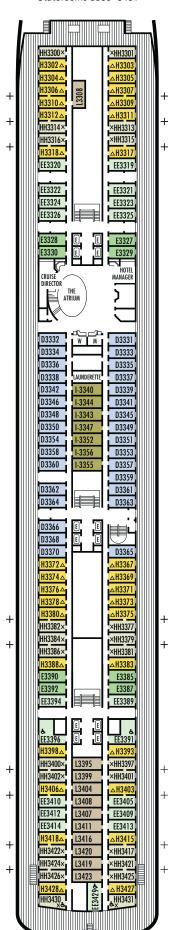
Large: 2 lower beds convertible to 1 queen-size bed, shower. Approximately 182–293 sq. ft.



www.hollandamerica.com

DECK 3-LOWER PROMENADE DECK

Staterooms 3300-3431





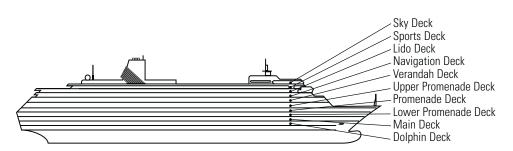
The deck plans are color-coded by category of stateroom, and the category letter precedes the stateroom number in each room. All staterooms are equipped with DVD player, flat-panel television, telephone and multichannel music.

Important Note: Not all staterooms within each category have the same furniture configuration and/or facilities. Appropriate symbols within the rooms on the deck plans describe differences from the stateroom descriptions below.

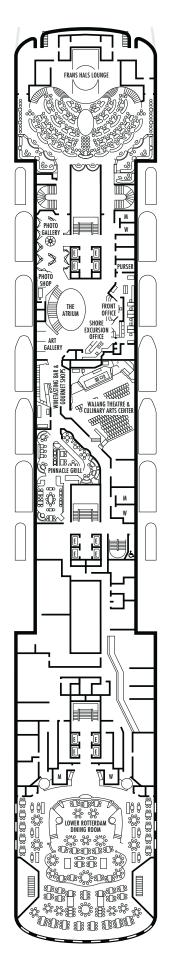
All information is subject to change.

STATEROOM SYMBOL LEGEND

- * Shower only
- Bathtub & shower
- ▲ 2 lower beds or converts to 1 queen-size
- O Triple (2 lower beds, 1 sofa bed)
- □ Quad (2 lower beds, 1 sofa bed, 1 upper)
- Δ Partial sea view
- \bigstar 2 lower beds not convertible to a queen-size
- X Fully obstructed view
- + Connecting rooms
- These staterooms have portholes instead of windows
- Suite SA7034 is wheelchair accessible with bathtub & shower. Suites B7088, B7087, B6228 & B6225 and staterooms DA6104, EE3396, EE3391, HH3431, HH3430, EE3429, E2702, L2700, J2555, J2554, G2500, FF1964, FF1955, G1807, G1806, G1805 & G1804 are wheelchair accessible, shower only.



DECK 4-PROMENADE DECK





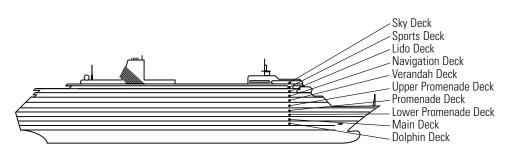
The deck plans are color-coded by category of stateroom, and the category letter precedes the stateroom number in each room. All staterooms are equipped with DVD player, flat-panel television, telephone and multichannel music.

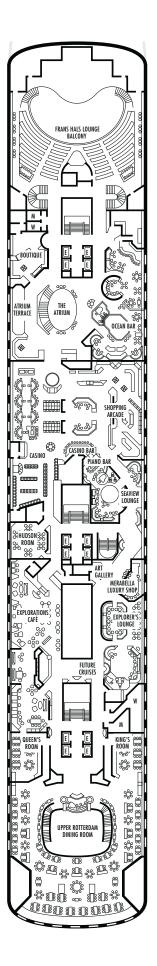
Important Note: Not all staterooms within each category have the same furniture configuration and/or facilities. Appropriate symbols within the rooms on the deck plans describe differences from the stateroom descriptions below.

All information is subject to change.

STATEROOM SYMBOL LEGEND

- * Shower only
- Bathtub & shower
- ▲ 2 lower beds or converts to 1 queen-size
- O Triple (2 lower beds, 1 sofa bed)
- □ Quad (2 lower beds, 1 sofa bed, 1 upper)
- Δ Partial sea view
- \bigstar 2 lower beds not convertible to a queen-size
- X Fully obstructed view
- + Connecting rooms
- These staterooms have portholes instead of windows
- Suite SA7034 is wheelchair accessible with bathtub & shower. Suites B7088, B7087, B6228 & B6225 and staterooms DA6104, EE3396, EE3391, HH3431, HH3430, EE3429, E2702, L2700, J2555, J2554, G2500, FF1964, FF1955, G1807, G1806, G1805 & G1804 are wheelchair accessible, shower only.







The deck plans are color-coded by category of stateroom, and the category letter precedes the stateroom number in each room. All staterooms are equipped with DVD player, flat-panel television, telephone and multichannel music.

Important Note: Not all staterooms within each category have the same furniture configuration and/or facilities. Appropriate symbols within the rooms on the deck plans describe differences from the stateroom descriptions below.

All information is subject to change.

STATEROOM SYMBOL LEGEND

- * Shower only
- Bathtub & shower
- 2 lower beds or converts to 1 queen-size
- O Triple (2 lower beds, 1 sofa bed)
- □ Quad (2 lower beds, 1 sofa bed, 1 upper)

 Δ Partial sea view

- \bigstar 2 lower beds not convertible to a queen-size
- X Fully obstructed view
- + Connecting rooms
- These staterooms have portholes instead of windows
- Suite SA7034 is wheelchair accessible with bathtub & shower. Suites B7088, B7087, B6228 & B6225 and staterooms DA6104, EE3396, EE3391, HH3431, HH3430, EE3429, E2702, L2700, J2555, J2554, G2500, FF1964, FF1955, G1807, G1806, G1805 & G1804 are wheelchair accessible, shower only.

VERANDAH SUITES



Vista Suites: (Verandah Suites) 2 lower beds convertible to 1 queen-size bed, whirlpool bath & shower, sitting area, private verandah, mini-bar, refrigerator, floor-to-ceiling windows. Approximately 297–379 sq. ft. including verandah.

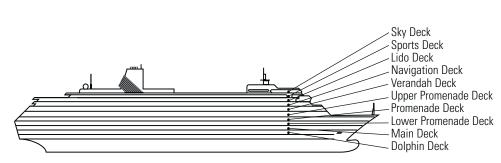
OCEAN-VIEW STATEROOMS

DA

Large: 2 lower beds convertible to 1 queen-size bed, bathtub & shower. Approximately 140–319 sq. ft.

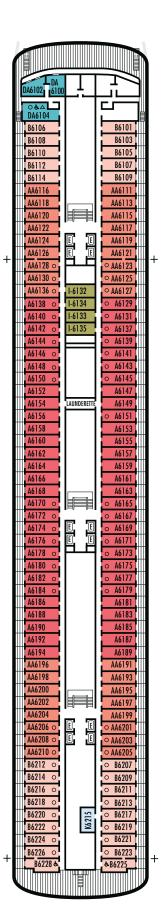
INTERIOR STATEROOMS

Large: 2 lower beds convertible to 1 queen-size bed, shower. Approximately 182–293 sq. ft.



www.hollandamerica.com

Staterooms 6100-6228





DECK 7-NAVIGATION DECK Staterooms 7001-7088

BRIDGE

ms Volendam DECK PLANS & STATEROOMS

The deck plans are color-coded by category of stateroom, and the category letter precedes the stateroom number in each room. All staterooms are equipped with DVD player, flat-panel television, telephone and multichannel music.

Important Note: Not all staterooms within each category have the same furniture configuration and/or facilities. Appropriate symbols within the rooms on the deck plans describe differences from the stateroom descriptions below.

All information is subject to change.

STATEROOM SYMBOL LEGEND

- * Shower only
- Bathtub & shower
- 2 lower beds or converts to 1 queen-size
- O Triple (2 lower beds, 1 sofa bed)
- □ Quad (2 lower beds, 1 sofa bed, 1 upper)
- ▲ Partial sea view
- $x \ge 2$ lower beds not convertible to a queen-size
- × Fully obstructed view
- + Connecting rooms
- These staterooms have portholes instead of windows
- Suite SA7034 is wheelchair accessible with bathtub & shower. Suites B7088, B7087, B6228 & B6225 and staterooms DA6104, EE3396, EE3391, HH3431, HH3430, EE3429, E2702, L2700, J2555, J2554, G2500, FF1964, FF1955, G1807, G1806, G1805 & G1804 are wheelchair accessible, shower only.

VERANDAH SUITES



Pinnacle Suite: (Penthouse Verandah Suite) Bedroom with 1 king-size bed, oversize whirlpool bath & shower, living room, dining room, dressing room, private verandah, pantry, 1 sofa bed for 2 persons, mini-bar, refrigerator, guest toilet, floor-to-ceiling windows.

Approximately 1,296 sq. ft. including verandah.

SA SB

Neptune Suites: (Deluxe Verandah Suites) 2 lower beds convertible to 1 king-size bed, whirlpool bath & shower, large sitting area, dressing room, private verandah, 1 sofa bed for 2 persons, mini-bar, refrigerator, floor-to-ceiling windows. Approximately 558–566 sq. ft. including verandah.

A AA B BB BC

Vista Suites: (Verandah Suites) 2 lower beds convertible to 1 queen-size bed, 1 sofa bed, whirlpool bath & shower, sitting area, private verandah, mini-bar, refrigerator, floor-to-ceiling windows.

Approximately 297-379 sq. ft. including verandah.

OCEAN-VIEW STATEROOMS

H

Large: 2 lower beds convertible to 1 queen-size bed, bathtub & shower. All H-category staterooms have partial sea views. Approximately 140–319 sq. ft.

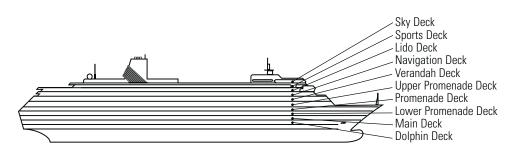
approximatory i to oro eq. it

INTERIOR STATEROOMS



Large: 2 lower beds convertible to 1 queen-size bed, shower.

Approximately 182-293 sq. ft.



SB7002 SB7004 PS7001 SA7006 SA7003 SA7008 SA7005 SA7010 SA7007 \$47012 \$47009 SA7014 SA7011 SA7016 SA7015 SA7019 SA7020 NEPTUNE SA7022 'n SA7021 SA7027 SA7026 SA7028 SA7029 SA7030 SA7031 SA7033 SA7032 SA7035 SA7034 A703 A7036 A7039 A7038 A7041 A7040 A7042 A7043 A7045 A7047 A7046 A7049 A7048 AA7050 AA7051 AA7052 AA7053 AA7054 (AA7055 AA7056 AA7057 **B7058** c B7059 **B7060** c B7061 E E B7062 B7063 B7064 B7065 B7066 K7068 B7067 c B7069 **B7070** c K7072 **BB7074** K7071 **BB707 BB707** BB7076

BB70

BB707

BC7081

BC7085

& B7087

RR7080

BC7082

BC7084 o

B7088 &

+



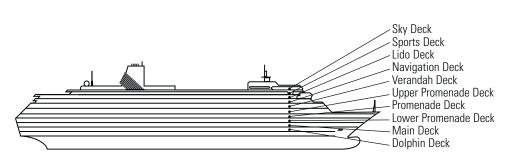
The deck plans are color-coded by category of stateroom, and the category letter precedes the stateroom number in each room. All staterooms are equipped with DVD player, flat-panel television, telephone and multichannel music.

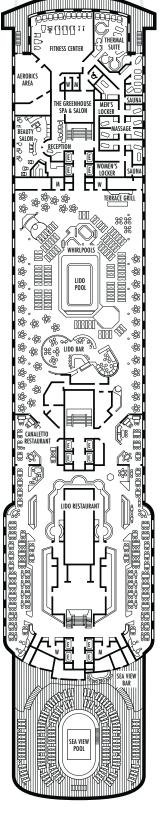
Important Note: Not all staterooms within each category have the same furniture configuration and/or facilities. Appropriate symbols within the rooms on the deck plans describe differences from the stateroom descriptions below.

All information is subject to change.

STATEROOM SYMBOL LEGEND

- * Shower only
- Bathtub & shower
- ▲ 2 lower beds or converts to 1 queen-size
- O Triple (2 lower beds, 1 sofa bed)
- □ Quad (2 lower beds, 1 sofa bed, 1 upper)
- Δ Partial sea view
- \bigstar 2 lower beds not convertible to a queen-size
- X Fully obstructed view
- + Connecting rooms
- These staterooms have portholes instead of windows
- Suite SA7034 is wheelchair accessible with bathtub & shower. Suites B7088, B7087, B6228 & B6225 and staterooms DA6104, EE3396, EE3391, HH3431, HH3430, EE3429, E2702, L2700, J2555, J2554, G2500, FF1964, FF1955, G1807, G1806, G1805 & G1804 are wheelchair accessible, shower only.







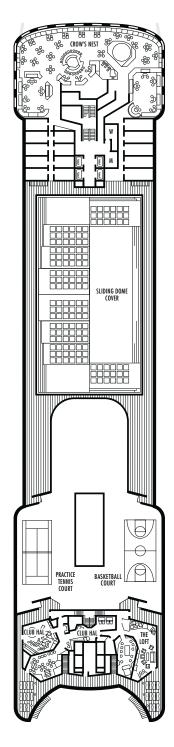
The deck plans are color-coded by category of stateroom, and the category letter precedes the stateroom number in each room. All staterooms are equipped with DVD player, flat-panel television, telephone and multichannel music.

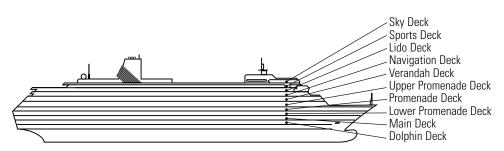
Important Note: Not all staterooms within each category have the same furniture configuration and/or facilities. Appropriate symbols within the rooms on the deck plans describe differences from the stateroom descriptions below.

All information is subject to change.

STATEROOM SYMBOL LEGEND

- * Shower only
- Bathtub & shower
- ▲ 2 lower beds or converts to 1 queen-size
- O Triple (2 lower beds, 1 sofa bed)
- □ Quad (2 lower beds, 1 sofa bed, 1 upper)
- Δ Partial sea view
- \bigstar 2 lower beds not convertible to a queen-size
- X Fully obstructed view
- + Connecting rooms
- These staterooms have portholes instead of windows
- Suite SA7034 is wheelchair accessible with bathtub & shower. Suites B7088, B7087, B6228 & B6225 and staterooms DA6104, EE3396, EE3391, HH3431, HH3430, EE3429, E2702, L2700, J2555, J2554, G2500, FF1964, FF1955, G1807, G1806, G1805 & G1804 are wheelchair accessible, shower only.







The deck plans are color-coded by category of stateroom, and the category letter precedes the stateroom number in each room. All staterooms are equipped with DVD player, flat-panel television, telephone and multichannel music.

Important Note: Not all staterooms within each category have the same furniture configuration and/or facilities. Appropriate symbols within the rooms on the deck plans describe differences from the stateroom descriptions below.

All information is subject to change.

STATEROOM SYMBOL LEGEND

- * Shower only
- Bathtub & shower
- ▲ 2 lower beds or converts to 1 queen-size
- O Triple (2 lower beds, 1 sofa bed)
- □ Quad (2 lower beds, 1 sofa bed, 1 upper)
- Δ Partial sea view
- \bigstar 2 lower beds not convertible to a queen-size
- X Fully obstructed view
- + Connecting rooms
- These staterooms have portholes instead of windows
- Suite SA7034 is wheelchair accessible with bathtub & shower. Suites B7088, B7087, B6228 & B6225 and staterooms DA6104, EE3396, EE3391, HH3431, HH3430, EE3429, E2702, L2700, J2555, J2554, G2500, FF1964, FF1955, G1807, G1806, G1805 & G1804 are wheelchair accessible, shower only.

